

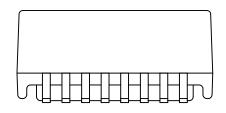


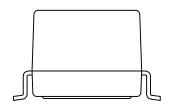
#### NOTES:

- 1. ROHS COMPLIANT
- HEADER: THERMOSET PLASTIC MATERIAL WITH FLAMMABILITY RATING UL 94V-0 OR BETTER.
- 3. STORAGE TEMPERATURE: -20°C TO +125°C
- 4. COMPLIANCE TO J-STD:
  - A. J-STD-002: SOLDERABILITY AT 245°C REFLOW PROFILE
  - B. J-STD-020: LEVEL 1, NO MOISTURE SENSITIVE
  - C. J-STD-075: R7, 245°C MAXIMUM THROUGH REFLOW SOLDER
- 5. TO ORDER TAPE & REEL PACKAGING ADD A "T" SUFFIX

  TO THE PART NUMBER(i.e H1102NL BECOMES H1102NLT).







FINAL OUTLINE

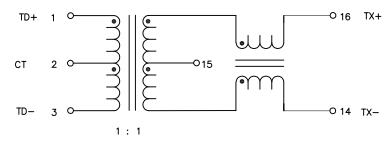
© Copyright, 2015. Pulse Electronics Corp. All rights reserved. Pulse confidential & proprietary. (07/31/15)

PRODUCT DESCRIPTION	TLA DRAWING	PS DRAWING	SHEET	PART NO.	DATASHEET REV.
MDL,SIN,100D,1:1,SMT	H1102NL-24	PS-2005.001-F	1 OF 3	H1102NL	A

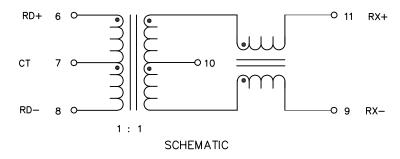




### TRANSMIT



### RECEIVE



# ELECTRICAL CHARACTERISTICS AT +25°C UNLESS OTHER SPECIFIED MEETS IEEE 802.3 SPECIFICATION

PARAMETER	SPECIFICATIONS							
OPERATING TEMP	0°C − 70 °C							
TURNS RATIO		1 : 1 ±2%						
POLARITY	PER SCHEMATIC							
	100 KHz — 100 MHz							
INSERTION LOSS	-1.1 dB MAX							
RETURN LOSS, 1000BT	.1-30 MF	.1-30 MHz 30-		SO MHz		60-80 MHz		
$(Z \text{ OUT} = 100 \text{ OHM } \pm 15\%)$	-16 dB M	IN (	-10+20*LOG <sub>10</sub> (f/60 MHz) dB MIN		<sub>N</sub>  -	-10 dB MIN		
INDUCTANCE (OCL) (MEDIA SIDE, 0°C-70°C)	350 uH MIN (MEASURED AT 100 KHz, 100 mVRMS)				100 mVRMS) BIAS			
	1 MHz	1 MHz 30		MHz 60 MH		lz 100 MHz		
CROSSTALK, ADJACENT CHANNELS	-35 dB MIN	-35	dB MIN	-30 dB	MIN	-30 dB MIN		
DIFFERENTIAL TO	30 MHz		60 N	ИHz	100 MHz			
COMMON MODE REJECTION	-42 dB MIN		-37 dB MIN		-3	-30 dB MIN		
DC RESISTANCE, 1/2 WINDING	.65 OHMS MAX							
DC RESISTANCE IMBALANCE	±.065 OHMS MAX (CENTER TAP SYMMETRY)							
INPUT — OUTPUT ISOLATION	1500 VRMS MIN @ 60 SECONDS							

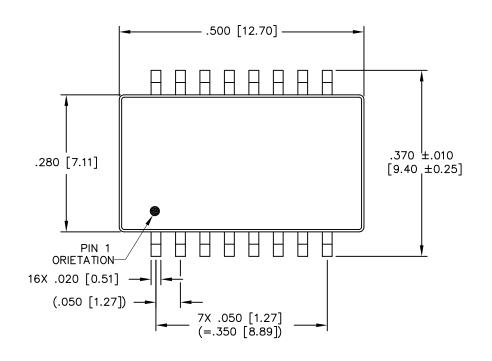
NOTE: f IS FREQUENCY IN MHz.

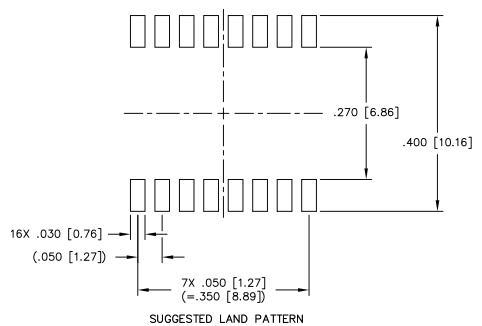
@ Copyright, 2015. Pulse Electronics Corp. All rights reserved. Pulse confidential & proprietary. (07/31/15)

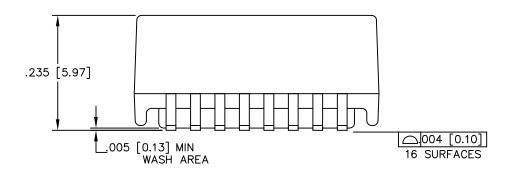
PRODUCT DESCRIPTION	TLA DRAWING	PS DRAWING	SHEET	PART NO.	DATASHEET REV.
MDL,SIN,100D,1:1,SMT	H1102NL-24	PS-2005.001-F	2 OF 3	H1102NL	A

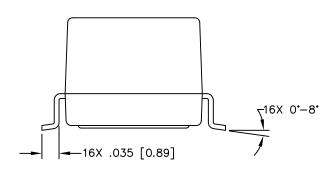












DIMENSIONS ARE IN INCHES [MILLIMETERS] WITH THE FOLLOWING TOLERANCES: [MILLIMETERS] ARE FOR REFERENCE ONLY. .XX=  $\pm$ .01 [ $\pm$ 0.25] .XXX=  $\pm$ .005 [ $\pm$ 0.13]

© Copyright, 2015. Pulse Electronics Corp. All rights reserved. Pulse confidential & proprietary. (07/31/15)

PRODUCT DESCRIPTION	TLA DRAWING	PS DRAWING	SHEET	PART NO.	DATASHEET REV.
MDL,SIN,100D,1:1,SMT	H1102NL-24	PS-2005.001-F	3 OF 3	H1102NL	A

## **Mouser Electronics**

**Authorized Distributor** 

Click to View Pricing, Inventory, Delivery & Lifecycle Information:

### Pulse:

H1102 H1102T H1102NL H1102NLT